Series EE 411

Analogue Intercom stations for desk and wall





Desk & wall mounting



Reliable 4-wire technology

The stations feature both ergonomic design and ease of use. The 6-character alphanumeric display allows immediate identification of the called or calling station and displays information regarding operational status, alarms, etc.

The stations have three additional, context sensitive function keys that can perform different functions depending on the implemented features, e.g. electronic volume control, scrolling of display messages, etc. An index field is available to hold important numbers and functions. The bright red LED makes it easy to see when the station is active, even from a distance. The integrated amplifier allows different volume levels to be set for speech, signals, music, etc.

Features and highlights

- 4-wire cabling for voice and data (4 kBit), star feed
- 6-character alphanumeric display
- Display scrolling possible
- High quality speech, even from a considerable distance (up to 7 m / 23 ft)
- Intercom stations EE 411 and EE 420 with integrated handset function
- Subscriber index with protective cover
- Additional function keys
- Reinforced silicone keypad
- Comprehensive integrated diagnostic functions



Product details

Station versions

This series includes the following versions:

EE 411 (EE 401)

The EE 411 is a desktop master station with reinforced silicone keypad (standard keypad with three additional function keys), 6-character (16 segment) alphanumeric display, electret condenser microphone, loudspeaker, red function light, and a 3 m (9.8 ft) connection cable. The intercom station also has a handset facility with automatic switching therefore it can be used on the desk as desktop station with excellent speech quality, as well as a handset with reduced volume when it is picked up. The handset facility is not available for EE 401 .



EE 472

The EE 472 is a desktop master station like EE 411, but with noise cancelling gooseneck microphone and special anti-tilt stand.



EF 401

The EF 401 is a desktop sub station with restricted dialling possibilities (T, 0, X).



EE 420

The EE 420 is a wall-mount master station like EE 411. It has a handset function with automatic switching (in the wall mount with hands-free speech with excellent speech quality, when lifted out of the wall bracket with reduced volume).





EE 411 Technical specifications

Technical data

rechnical data			
IP rating:	IP50 (according to EN 60529)		
Keyboard:	Silicon type with polycarbonate laye activation force: 1.3 N, 1x10 ^s cycle EF 401: restricted keyboard (T, 0,)		
Housing:	shock proof ABS polycarbonate		
Microphone:	all devices except EE 472: electret condenser microphone polar pattern: omnidirectional speaking distance: max. 7 m (23 ft) EE 472: electret condenser microphone polar pattern: cardioid speaking distance: 3 – 10 cm (1.2 – 3.9 inch)		
Loudspeaker:	Special membrane type for optimal sound quality, sound pressure: 85 dB/1 W/1 m (3.3 ft), 50 Ω		
Display:	6-character, alphanumeric (16-segment)		
Call indication:	red LED		
Frequency range:	16 kHz		
Operating temperature range:	-10 °C to +60 °C (14 °F to 140 °F)		
Storage temperature range:	$-20~^{\circ}\text{C}$ to $+60~^{\circ}\text{C}$ ($-4~^{\circ}\text{F}$ to $140~^{\circ}\text{F}$)		
Relative humidity:	up to 95%, not condensing		
Connection:	all devices except EE 420: modular jack 6/6 for connection to Intercom Server EE 420: plugable screw terminals		
Power supply:	from Intercom Server		
Cabling:	star feed, 4 wires, twisted pair		
Signalling:	4 kBit/s data		
Dimensions (W x H x D):	EE 411, EE 401, EF 401: 66 x 230 x 55 mm (2.6 x 9.1 x 2.2 inch) EE 420: 73 x 232 x 57 mm (2.9 x 9.1 x 2.2 inch) EE 472: 179 x 230 x 57 mm (7.1 x 9.1 x 2.2 inch), gooseneck 430 mm (16.9 inch)		
Weight incl. package:	EE 411, EE 401, EF 401: approx. 350 g (0.77 lbs) EE 420: approx. 425 g (0.94 lbs) EE 472: approx. 767 g (1.69 lbs)		
Colours:	all devices except EF 401: light grey (like RAL 7035) and black (like RAL 9011) EF 401: ight grey (like RAL 7035)		



When using the Intercom station EE 472, the Commend system has to be protected against transient overvoltage (equivalent to SELV circuit as defined in standard EN 60950-1).



Extent of supply

- Connection cable 3 m (9.8 ft), pluggable at both sides (EE 420 with coiled cord, pluggable at one side)
- Short reference and operating instructions
- EE 420 includes screws and dowels for wall mounting

Line length in LAN

The following cable lengths are valid only with subscriber cards G1-GET-4/G2-GET-4 with software from version V02.0 or G7-GET-4 with software from version V03.0. All data about line lengths correspond to a loudspeaker attenuation of approx. 9 dB and a microphone attenuation of approx. 3 dB. 9 dB correspond to approx. 3 volume steps adjusted at the station, 3 dB refer to approx. 1 volume step.

The maximum line capacity for cables not listed in this table is 90 nF. This capacity refers to: A against B, C against D, C/D together against A as well as the single lines A, B, C, D against an eventual shield (ground). This capacity can be measured with a multimeter with open end of the line: A against B, C against D, C/D together against A, A against shield, B against shield, C against shield and D against shield. All these capacity values may not be higher than 90 nF.

Cable type	ø 0.5 mm	ø 0.6 mm	ø 0.8 mm
AWG	24	22	20
J-Y(ST)Y (Installation cable PVC); 120 nF/km (36.6 nF/1000 ft)	*	750 m 2461 ft	750 m 2461 ft
Telecommunication cable e.g. F-YAY Ø 0.6 Loop resistance: 133 Ω/km Capacity: 100 nF/km	*	900 m 2953 ft	900 m 2953 ft
KC 102/104 (Installation cable PVC); 65 nF/km (19.8 nF/1000 ft)	1000 m 3281 ft	*	*
F-2YA2Y (Buried cable polyethylene); 55 nF/km (16.8 nF/1000 ft)	*	1500 m 4922 ft	1500 m 4922 ft
J-02YS(St)Y (Cat. 5 cable, foamed polyethylene); 45 nF/km (13.7 nF/1000 ft)	1000 m 3281 ft	*	*

^{*} no data, because this diameter is not available for this cable type

System requirements

Intercom server

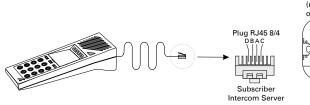
- GE 100 with G1-GET-4
- GE 200 with G2-GET-4
- GE 700 with G7-GET-4 or ET 901A (min.PRO 05.6) and G7-DSP-IP
- GE 300 with G3-GET
- GE 800 with G8-GET

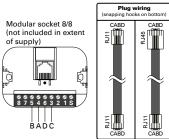


EE 411 Installation instructions

Connection diagrams

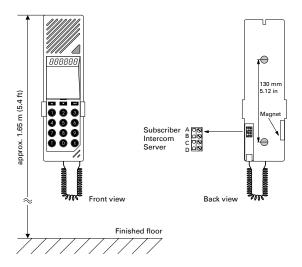
EE 411, EE 401, EE 472, EF 401





Recommended mounting height EE 420

The upper edge of the station approx. 1.65 m (5.4 ft) from the finished floor. Please adapt the mounting height to the individual needs.

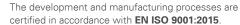


Precautions and mounting instructions

- Do not expose the station to extreme temperatures ("Technical data", see TE | 1).
- When opening the stations ESD precautions must be observed.
- The stations shall be installed or replaced by trained and qualified personal only.
- The desk stations EE 411 may only be positioned on level surfaces because of the handset function. The angle of inclination may not be more than 30 degrees.
- The station must stand on its own, not e.g. in a shelf or under a filing tray.
- Do not position the stations directly besides the base station of a cordless phone.

Quality tested. Reliable. Smart.

COMMEND products are developed and manufactured by Commend International in Salzburg, Austria.





The technical data contained herein has been provided solely for informational purposes and is not legally binding. Subject to change, technical or otherwise. IoIP®, OpenDuplex® and Commend® are trademarks registered by Commend International GmbH. All other brands or product names are trademarks or registered trademarks of the respective owner and have not been specifically earmarked.

A strong worldwide network

COMMEND is represented all over the world by local Commend Partners and helps to improve security and communication with tailored Intercom solutions.

www.commend.com

