Touch type panic exit devices, TOP series

Rim model. TOP1S

Rim panic device with a lateral locking point. Stainless steel orbital latch.

Certification UNE-EN 1125:



The box includes:

- » 1 horizontal bar and a modular head.
- » Accessories: Square spindle, fixing screws, strike, follower, covers for vertical rod ends and base plate.
- » Assembly instructions and installation template.

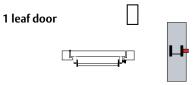
| Model | Door width | Finish | Product code | | |
|-------|------------|-----------------|--------------|--|--|
| | | Lime - Silver | TOP1S808LG | | |
| TOP1S | 800 mm | Silver - Silver | TOP1S808GG | | |
| | | Stainless steel | TOP1S808IL16 | | |
| TOP1S | 1.000 mm | Lime - Silver | TOP1S108LG | | |
| | | Silver - Silver | TOP1S108GG | | |
| | | Stainless steel | TOP1S108IL16 | | |
| | | Lime - Silver | TOP1S128LG | | |
| TOP1S | 1.200 mm | Silver - Silver | TOP1S128GG | | |
| | | Stainless steel | TOP1S128IL16 | | |

Highlighted part numbers: "Express 5" service.

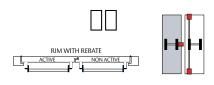


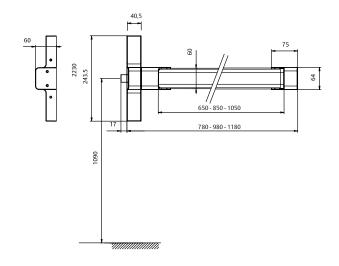
TOP1S stainless steel finish.

Configuration



2 leaf door





| Outside device | | Blind plate | Euro-profile plate | Lever handle with euro-profile | Lever handle | Pull knob with euro-profile | Modular lever handle |
|--------------------|-----------------------------|-------------|-----------------------|--------------------------------|--------------|-----------------------------|-------------------------|
| No outside opening | | • | | | | | |
| Free passing door | | | | | • | | • |
| | Knob / lever handle opening | | | • | | | • |
| Cylinder locking | Captive key system | | | | | | • (1) |
| | Key opening | | • | | | • | |

⁽¹⁾ It is needed to lock the outside access device to remove the key